

LIFTSMART ELEVATING INNOVATION

MLI Material Lifts Industrial Pro Series

- Single Doorway Access
- Dual-Handle 2-Speed Winch
- High-Quality Heavy-Duty Design
- **Superior Features**
- **Exceptional Warranty**
- Made in the U.S.A.

MLI INDUSTRIAL PRO SERIES

The Next Generation of Material Lifts

Designed specifically for the rental and industrial equipment markets - providing improved specifications, features, durability and performance.

Higher Productivity

Heavy-duty load capacities and a US made dual-handle, shift-on-the-fly, two-speed winch, that can raise your load twice as fast as competitive models, lets you complete your jobs faster than ever before.

Greater Durability

Robust, industrial-grade cast metal cable pulleys, heavier-gauge aluminum extrusions, and US made Colson® Series 4 Performa non-marking casters provide far-superior durability and extended service life.

Single Door Access

Narrow base width and compact lowered mast height makes it easy to maneuver through a single door without having to tilt the machine back.

Versatile

Forks can be installed below the carriage or in the inverted position for full free lift and maximum height.

Easy-to-Store

Tool-less folding legs with integrated, non-marking stowage wheels allows easy, floor-friendly maneuvering in stowed position. Easy-to-Use

New and innovative features including the patent-pending Smart-Set™ "pin-less" height adjustment system for the steering and loading wheels and Clear-Path™. providing foot clearance between the optional rear transport wheels, are just a few of the many new features provided.

Easy-to-Transport

Featuring truck bed loading wheels that can be quickly adjusted to various tailgate heights and swivel locking rear casters providing easy loading and transport to and from the job site.

Standard Features

- Heavy-duty load capacities
- Single doorway access w/o tilting back
- Dual-handle, two-speed, shift-on-the-fly winch
- Easily loadable and highly transportable
- Metal cable pulleys with sealed bearings
- Heavy-gage aluminum extrusions
- US made Colson® Performa casters
- Patent-pending Smart-Set™ system
- Non-marking casters and transport wheels

MLI-10

11 ft

11 ft

9 ft 4 in

9 ft 4 in

10 ft 7 in

31 ½ in

5 ft 2 in

30 ½ in

Optional

30 in

23 in

900 lbs

750 lbs

350 lbs

2.5 in

234 lbs

6 in

5 ft 4 1/8 in

6 ft 3 % in

3.4 m

3.4 m

1.9 m

80 cm

1.57 m

77 cm

1.63 m

76 cm

58 cm

408 kg

340 kg

159 kg

6 cm

15 cm

106 kg

MLI-15

15 ft 8 in

15 ft 8 in

6 ft 3 % in

30 ½ in

30 in

2.5 in

6 in

2.7 m 13 ft 11 ½ in

2.7 m 13 ft 11 ½ in

3.2 m 15 ft 2 ½ in

- Highly durable powder-coat finish
- Tool-less folding legs
- Non-marking stowage wheels

2 m

2 m

1.4 m

1.4 m

1.8 m

1.9 m

80 cm

1.57 m

77 cm

76 cm

58 cm

340 kg

159 kg

6 cm

15 cm

89 kg

- Easy-access crane attachment point
- Exceptional warranty
- Made in the U.S.A.

MLI-5

6 ft 5 1/2 in

4 ft 8 % in

6 ft 5 1/8 in

4 ft 8 % in

6 ft 3 % in

31 ½ in

5 ft 2 in

30 ½ in

5 ft 4 1/8 in 1.63 m

Optional

30 in

23 in

750 lbs

350 lbs

2.5 in


197 lbs

6 in

1,000 lbs 454 kg

5 ft 11 % in

Non-marking upper loading and leg stowage wheels.



Easy access through standard doorways.

MLI-20

6.2 m

5.7 m

6.2 m

5.7 m

6.0 m

1.9 m

4.8 m 20 ft 3 ½ in

18 ft 6 ¾ in

20 ft 3 1/2 in

18 ft 6 ¾ in

19 ft 9 ¾ in

6 ft 3 % in

4.3 m

4.8 m

4 3 m

4.6 m

MLI-25

24 ft 11 in

23 ft 2 3/8 in

24 ft 11 in

23 ft 2 3/8 in

24 ft 5 % in

6 ft 3 3/8 in

7.6 m

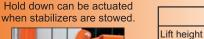
7.1 m

7.6 m

7.1 m

7.5 m

1.9 m



Standard forks - up

Standard forks - down

Adjustable forks (down)

Adjustable forks (up)

- operating

- stabilizers deployed

Boom

Height - stowed

Length - stowed

Width - stowed

Stabilizers

Length

Width (outside)

Ground clearance

Weight

Low speed

oad height - minimum

Winch cranks/distance High speed

Maximum load capacity

14 in (36 cm) load center

24 in (61 cm) load center

42 in (107 cm) load center


orks



Industrial-grade casters featuring swivel locks with side brakes.



Patent-pending Smart-Set™ "pin-less" adjustment system.



Options & Accessories

- Adjustable forks - Boom
- Non-marking forks Pipe cradles
- Straddle base
- Flat blade forks
- Fork extensions - Load platform
- Rear transport wheels
- Stabilizers (std. on MLI-20 & 25 models)



1370 Decision St Suite A | Vista, CA 92081 Phone & Fax: 800.717.3079 www.liftsmart.net